KEDIA ADVISORY

DAILY COTTON REPORT

9 Sep 2024

- COTTON
- COCUDAKL
- KAPAS

Kedia Stock & Commodities Research Pvt. Ltd.



Research Advisory | White Labelling | Digital Marketing

DAILY COTTON UPDATE

9 Sep 2024

KEDIA ADVISORY

Cotton Complex

Commodity	Expiry	Open	High	Low	Close	% Change
COTTONCANDY	30-Sep-24	59110.00	59110.00	59000.00	59040.00	-0.20
COCUDAKL	20-Sep-24	3,486.00	3,500.00	3,426.00	3,436.00	-1.63
				/		
COCUDAKL	20-Dec-24	2,987.00	2,990.00	2,959.00	2,968.00	-0.54
KAPAS	30-Apr-25	1,636.00	1,636.00	1,618.00	1,621.50	-0.83


International Rates


Commodity	Price	Open	High	Low	% Chg
US COTTON	67.88	69.50	69.57	67.80	-2.30
ZCE COTTON	13395.00	13400.00	13505.00	13230.00	-0.63
ZCE COTTON YARN	19025.00	19025.00	19025.00	19025.00	0.00
USDINR	84.02	84.02	83.97	84.01	-0.02

Cottoncandy prices settled lower by -0.2% at 59,040, tracking weakness in ICE prices due to slow demand and improved crop conditions. In the current kharif season, cotton acreage in India has decreased by approximately 9%, standing at 110.49 lakh hectares (Ih) compared to 121.24 Ih last year. The Cotton Association of India (CAI) expects the total acreage for the year to be around 113 lh, down from 127 lh the previous year. The drop in cotton acreage is attributed to farmers shifting to other crops due to lower yields and high production costs. Despite the reduced acreage, India's cotton exports have unexpectedly increased, with exports to Bangladesh rising from 15 lakh bales to 28 lakh bales due to strong demand. For 2023-24, India's cotton production and consumption are both estimated at 325 lakh bales. CAI also noted that the stock held by spinning mills, ginners, and Cotton Corporation of India totals around 60 lakh bales, with an additional 10 lakh bales expected to arrive during August and September. Globally, the 2024/25 cotton balance sheet reflects reduced production, consumption, and stocks, driven mainly by lower production in the U.S. and India. World ending stocks are down by 5 million bales from July to 77.6 million bales, with revisions also lowering estimates for the 2023/24 season. Technically, the market is under long liquidation, as open interest dropped by -4.49% to settle at 149 contracts. Cottoncandy finds support at 58,990, with further downside potentially testing 58,940 levels. Resistance is seen at 59,100, and a break above could push prices to test 59,160.

Disclaimer: http://bit.ly/2ziDavw







KEDIA ADVISORY

Spot Rates

Commodity	Location	Price	% Chg
29 mm Cotton	राजकोट	28,685.80	-0.07
29 mm Cotton	कादी	28,779.55	0

Open Interest Snapshot

Commodity	Expiry	% Change	% Oi Change	Oi Status
COTTONCANDY	30-Sep-24	-0.20	-4.49	Long Liquidation

Technical Chart



BUY COTTONCANDY SEP @ 58800 SL 58500 TGT 59300-59600. MCX

Trading Levels								
Commodity	Expiry	Close	R2	R1	PP	S1	S2	
COTTONCANDY	30-Sep-24	59040.00	59160.00	59100.00	59050.00	58990.00	58940.00	

Disclaimer: http://bit.ly/2ziDavw



Cocudakl 9 Sep 2024

KEDIA ADVISORY

Spot Rates

Commodity	Location	Price	% Chg
Cotton Seed Oilcake	आकोला	3,266.95	-0.41
Cotton Seed Oilcake	कादी	3,283.95	0.22

Open Interest Snapshot

Commodity	Expiry	% Change	% Oi Change	Oi Status
COCUDAKL	20-Sep-24	-1.63	-23.28	Long Liquidation
COCUDAKL	20-Dec-24	-0.54	4.09	Fresh Selling

Technical Chart




SELL COCUDAKL SEP @ 3560 SL 3620 TGT 3500-3450. NCDEX

Trading Levels

Commodity	Expiry	Close	R2	R1	PP	S1	S2
COCUDAKL	20-Sep-24	3,436.00	3528.00	3454.00	3454.00	3408.00	3380.00
COCUDAKL	20-Dec-24	2,968.00	3003.00	2972.00	2972.00	2954.00	2941.00

Disclaimer: http://bit.ly/2ziDavw





/kediaadvisory

KEDIA ADVISORY

Spot Rates

Commodity	Location	Price	% Chg
Kapas	राजकोट	1,614.30	-0.43
Kapas	कादी	1,620.30	-0.39

Open Interest Snapshot

Commodity	Expiry	% Change	% Oi Change	Oi Status
KAPAS	30-Apr-25	-0.83	4.02	Fresh Selling



SELL KAPAS APR @ 1630 SL 1645 TGT 1610-1600. NCDEX


Trading Levels

Commodity	Expiry	Close	R2	R1	РР	S 1	S2
KAPAS	30-Apr-25	1,621.50	1643.00	1632.00	1625.00	1614.00	1607.00



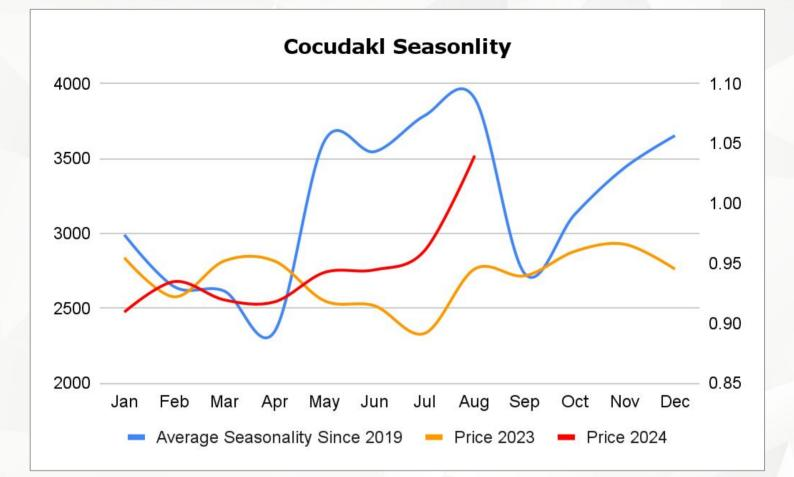


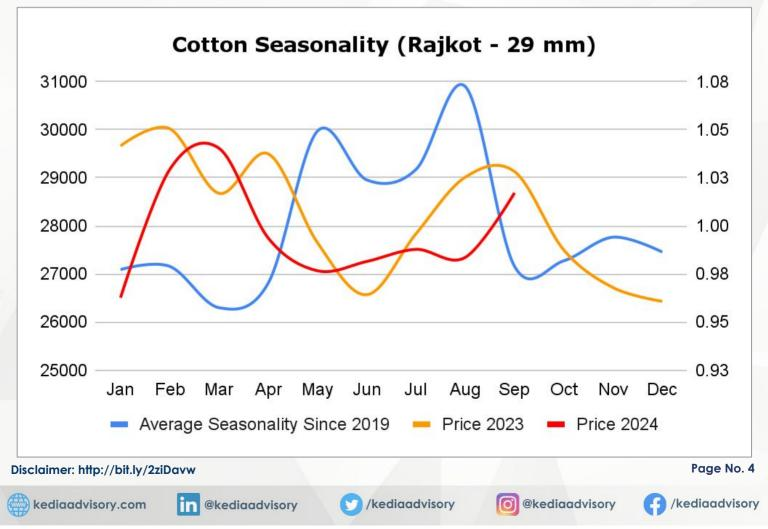
in @kediaadvisory



Seasonality 9 Sep 2024

KEDIA ADVISORY







DISCLAIMER

This Report is prepared and distributed by Kedia Stocks & Commodities Research Pvt Ltd. Our SEBI REGISTRATION NUMBER - INH000006156. for information purposes only. The recommendations, if any, made herein are expressions of views and/or opinions and should not be deemed or construed to be neither advice for the purpose of purchase or sale through KSCRPL nor any solicitation or offering of any investment /trading opportunity. These information/opinions/ views are not meant to serve as a professional investment guide for the readers. No action is solicited based upon the information provided herein. Recipients of this Report should rely on information/data arising out of their own investigations. Readers are advised to seek independent professional advice and arrive at an informed trading/investment decision before executing any trades or making any investments. This Report has been prepared on the basis of publicly available information, internally developed data and other sources believed by KSCRPL to be reliable. KSCRPL or its directors, employees, affiliates or representatives do not assume any responsibility for or warrant the accuracy, completeness, adequacy and reliability of such information/opinions/ views. While due care has been taken to ensure that the disclosures and opinions given are fair and reasonable, none of the directors, employees, affiliates or representatives of KSCRPL shall be liable for any direct, indirect, special, incidental, consequential, punitive or exemplary damages, including lost profits arising in any way whatsoever from the information/opinions/views contained in this Report. The possession, circulation and/or distribution of this Report may be restricted or regulated in certain jurisdictions by appropriate laws. No action has been or will be taken by KSCRPL in any jurisdiction (other than India), where any action for such purpose (s) is required. Accordingly, this Report shall not be possessed, circulated and/ or distributed in any such country or jurisdiction unless such action is in compliance with all applicable laws and regulations of such country or jurisdiction. KSCRPL requires such a recipient to inform himself about and to observe any restrictions at his own expense, without any liability to KSCRPL. Any dispute arising out of this Report shall be subject to the exclusive jurisdiction of the Courts in India.

KEDIA ADVISORY

KEDIA STOCKS & COMMODITIES RESEARCH PVT LTD

Mumbai, India SEBI REGISTRATION NUMBER - INH000006156 For more details, please contact: +91 93234 06035 / 96195 51022 Email: info@kediaadvisory.com

Regd.Off.: 1, 2, 3 & 4, 1st Floor, Tulip Bldg, Flower Valley Complex, Khadakpada Circle, Kalyan-(W), Mumbai-421301